ChoosePrint.org Logo Guidelines

1a Main Logo (full color)



1b Main Logo (one color)



Only ChoosePrint.org Green 1 or white should be used with the one-color version. Refer to Color Palette, section 4 of this guideline.

Other colors can be considered upon approval of PIASC. Contact Ara Izquierdo, ara@piasc.org

1c Main Logo (knock-out)



2 Logo Family








a. Main b. Horizontal c. Vertical

3a Construction (main logo)







3b Construction (horizontal logo)





3c Construction (vertical logo)





4 Color Palette



PANTONE 5743c

Green 1 c**75** m**50** y**90** k**40** r**58** g**79** b**46** html #**3A4F2E** Green 2 c**30** m**0** y**95** k**0** r**179** g**204** b**46** html #**B3CC2E** Green 3 c**20** m0 y100 k0 r**215** g**233** b**35** html #**D7DF23**

5 Large vs. Small Format



Large Format **(lg)**

This version should be use when designing poster, billboards or any other large format applications.



Small Format (sm)

The small format is designed to allow size reduction without compromising the readability of the copyright symbol.

1.30 inch



1 inch

Minimum Size Small Format with tag line

6 Scaling the Logo



Always scale the logo proportionally (applicable to all versions).

Do NOT stretch.

